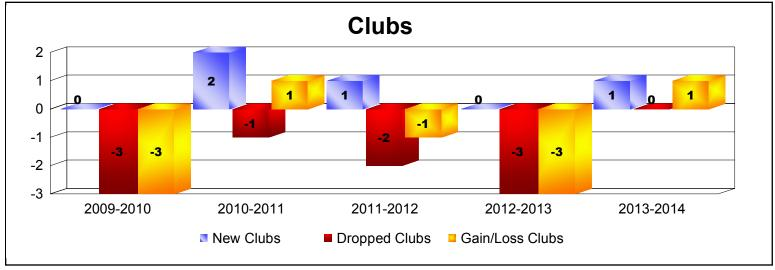
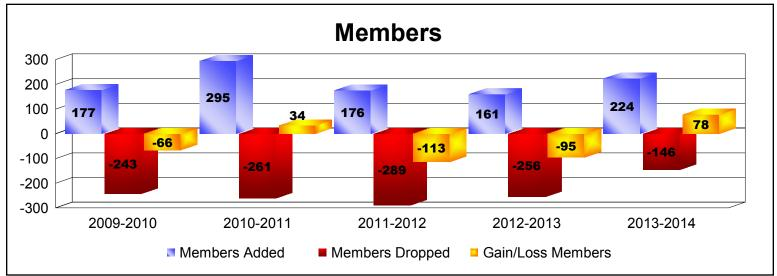
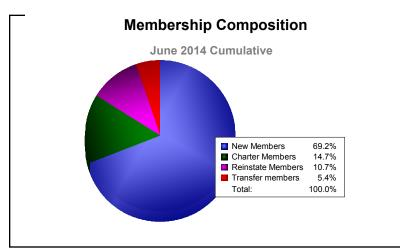
District 21 C

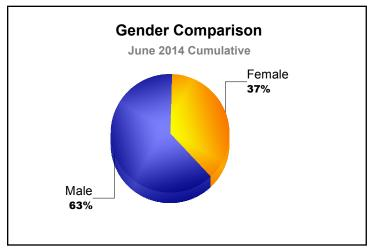
As of June 2014 Cumulative

Year	New Clubs	Dropped Clubs	Gain/ Loss Clubs	New Members	Charter Members	Reinstate Members	Transfer Members	Total Member Added	Total Members Dropped	Gain/ Loss Members
2009-2010	0	-3	-3	134	0	15	28	177	-243	-66
2010-2011	2	-1	1	212	41	27	15	295	-261	34
2011-2012	1	-2	-1	115	28	21	12	176	-289	-113
2012-2013	0	-3	-3	128	2	18	13	161	-256	-95
2013-2014	1	0	1	155	33	24	12	224	-146	78
Average	1	-2	-1	149	21	21	16	207	-239	-32









MBR0065 Page 1 of 1 9/2/2014 12:28:44PM